EMERGENCY ALERT SYSTEM (EAS)

PROCEDURES FOR THE

Nome, Alaska Operational Area

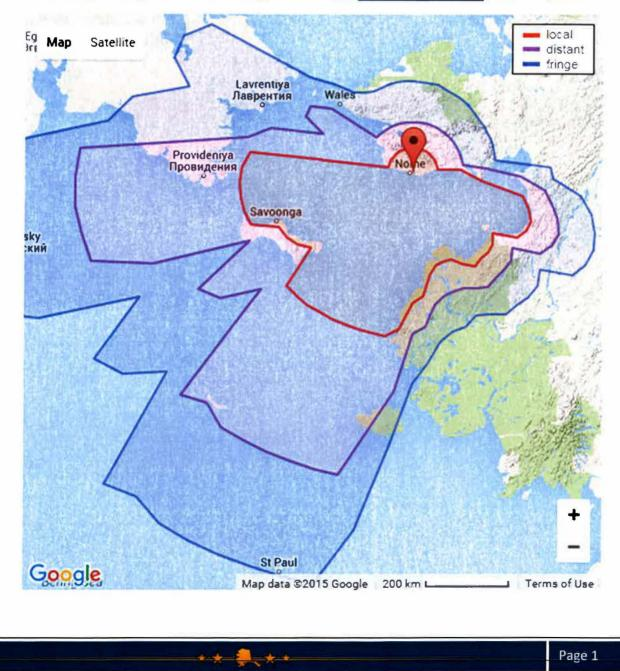
EAS LOCAL AREA

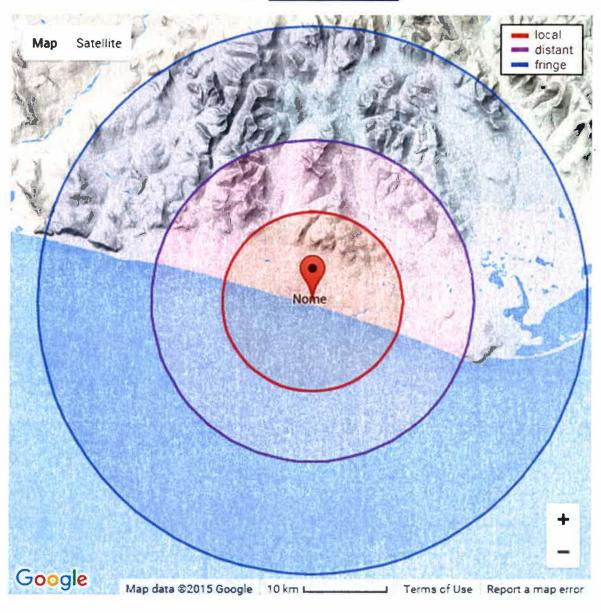
INCLUDES THE FOLLOWING TOWNS

Nome, Teller, White Mountain, Gambell, Savoonga,

Shaktoolik, Unalakleet & Koyuk

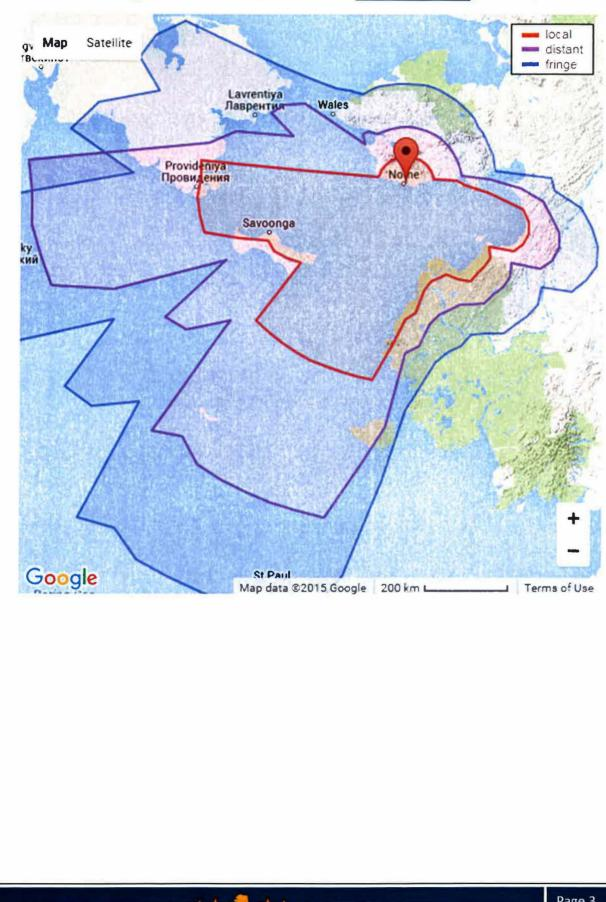
Predicted Daytime Coverage Area for KNOM 780 AM, Nome, AK



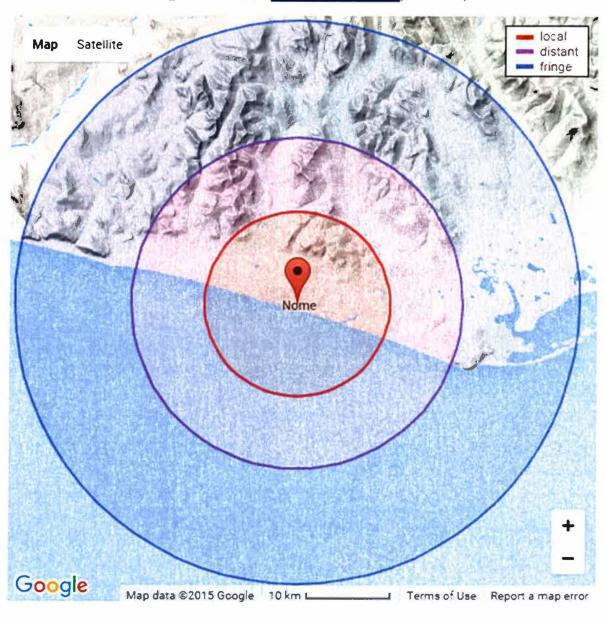


4-+

Predicted Coverage Area for KNOM 96.1 FM, Nome, AK



Predicted Daytime Coverage Area for KICY 850 AM, Nome, AK



Predicted Coverage Area for KICY 100.3 FM, Nome, AK



INTRODUCTION

This Emergency Alert System (EAS) Local Area Plan was developed by the Nome Local Emergency Communications Committee (LEPC) in cooperation with local broadcast and cable operators. The Plan outlines the methods used to disseminate emergency information and warning to the general public in the Nome Operational EAS Local Area or any portion thereof, within the broadcast coverage and cable system service areas, at the request of local, State and Federal officials. This local EAS plan may be activated in response to common local emergency situations such as power outages, floods, civil disorders, earthquakes, heavy snows, toxic chemical leaks or any occurrence which poses a danger to life or property.

Acceptance of/or participation in this plan shall not be deemed as a relinquishment of program control, and shall not be deemed to prohibit a broadcast licensee or cable operator from exercising his independent discretion and responsibility in any given situation. Broadcast stations and cable systems originating emergency communications shall be deemed to have conferred rebroadcast authority. The concept of management of each broadcast station and cable system to exercise discretion regarding the transmission of emergency information and instructions to the general public is provided by the FCC Rules and Regulations.

II. AUTHORITY

Title 47 U.S.C. 151, 154 (i) and (o), 303 (r), 524(g) and 606; and 47 C.F.R. Part 11, FCC Rules and Regulations, Emergency Alert System (EAS)

III. KEY EAS SOURCES

Location	KNOM 780 AM/96.1 FM, Nome, Alaska	
EAS Codes in Encoder/Decoder	See Annex C	
EAS Monitoring Assignments	National Weather Service, EMNet & KTVA	
Contact	Ric Schmidt	
Telephone	907-443-5221	
Unlisted Telephone	None	
Hours of Operation	7 am to 6 pm MonFri. & 9 am to 6 pm Sat./Sun.	
Communications Facilities	107 West 7 th Avenue, Nome, Alaska, 99762.	

A. Local Primary Source (LP-1)



B. Local Primary Source (LP-2)

Location	KICY 850 AM/100.3 FM Nome, Alaska	
EAS Codes in Encoder/Decoder	See Annex C	
EAS Monitoring Assignments	KNOM, NWS	
Contact	Dennis Weidler	
Telephone	907-443-2213	
Unlisted Telephone	None	
Hours of Operation	8 am to 5pm	
Communications Facilities	401 West D Street, Nome, AK, 99762.	

IV. AUTHENTICATION (See ANNEX B)

The following two steps should be performed, in order, when an EAS alert or test is first received in order to determine the legitimacy of the alert.

A. Test and Emergency Code Words

Authenticate the alert or test by comparing the preset code word to the authentication word in the EAS alert.

Testing Code Word (if used)	None
Actual Emergency Code Word	None

B. Return Telephone Call

Return telephone call to appropriate number (listed in Annex A).

Note: National Weather Service (NWS) warnings received via NOAA Weather Radio, NOAA Weather Wire or AP, Reuters and UPI wire services do not need additional authentication.



V. IMPLEMENTATION

The following procedures should be used to implement EAS alerts.

A. Procedures for Designated Officials

1. Activation Request

Request activation of the EAS facilities through the NWS Fairbanks Office via phone or other available communications facility. The Fairbanks Forecast Office may call back the requesting agency to verify authenticity of the request.

In the event the NWS Fairbanks Forecast Office cannot activate the EAS facilities, request activation of the EAS facilities through the LP-1 or LP-2 via phone or other available communication facility.

2. Contact Format

Designated officials use the following format when contacting the key EAS sources:

"This is (Name/Title) of (Organization). I request that the Emergency Alert System be activated for the Local Area because of (Description of emergency)."

Use Authentication as noted in paragraph IV above.

3. Details of Transmission

Upon authentication, designated officials, EAS source personnel determine transmission details (i.e., live or recorded, immediate or delayed). Officials should provide emergency program material including a description of the of the emergency, actions being taken by local government, and instructions to the public.

4. Lines of Communication

Keep line of communication open if necessary.

5. Specific Area Activation

For a unique emergency not involving the entire local area, local authorities may request activation of the EAS through the broadcast station and cable system serving only the affected area.

B. Procedures for Broadcast and Cable System Personnel

1. LP-1 Response to EAS Alert

Upon receipt of a request to activate the local EAS from appropriate authority (verify authenticity via method described in IV above), the LP-1 (or alternate LP-2) may proceed as follows:

a. ANNOUNCEMENT

Broadcast the following announcement:

"WE INTERRUPT THIS PROGRAM BECAUSE OF A LOCAL EMERGENCY. IMPORTANT INFORMATION WILL FOLLOW."

b. TRANSMISSION OF EAS CODES

Transmit the EAS header codes and Attention Signal.

c. ANNOUNCEMENT

Transmit the following announcement and material:

"WE INTERRUPT THIS PROGRAM TO ACTIVATE THE EMERGENCY ALERT SYSTEM FOR THE NOME OPERATIONAL AREA BECAUSE OF A LOCAL EMERGENCY. IMPORTANT INSTRUCTIONS WILL FOLLOW."

*** Follow with emergency program ***

d. TERMINATION

To terminate the EAS message (immediately or later), make the following announcement:

"THIS CONCLUDES EAS PROGRAMMING. ALL BROADCAST STATIONS AND CABLE SYSTEMS MAY NOW RESUME NORMAL OPERATIONS."

e. END-OF-MESSAGE CODE

Transmit the EAS End of Message (EOM) code.

Important Note: For State and local emergencies, broadcasters and cable operators have the option of transmitting only the EAS header and EOM codes without an audio emergency message. This is acceptable so that EAS coded messages can be unobtrusively relayed through areas unaffected by the emergency.

2. Procedures for Monitoring Stations and Cable Systems

All other broadcast stations and cable systems are monitoring key sources via EAS monitor receiver/decoders and will be alerted by the header codes and attention signal. Each station and cable system upon receipt of the signal will, at the discretion of management, perform the same procedures as in step 1 above by transmitting the emergency message from the LP-1 or LP-2.

3. Responsibility to Provide Confirmed Information

To avoid unnecessary escalation of public confusion, all stations and cable systems must be cautious in providing news and information pertaining to the emergency. All messages must be based on definite and confirmed facts. The public must not be left to decide what is or is not fact.

4. Resume Normal Programming

Upon completion of the above transmission procedures, resume normal programming. Appropriate notations should be made in the station and cable system records. A very brief summary may be sent to the FCC for information purposes only.

VI. TESTS

Tests of these EAS procedures shall be conducted on a random or scheduled basis from a point which would originate the common emergency message.

VII. ANNEXES

- ANNEX A List of designated officials and phone numbers
- ANNEX B Authentication procedures
- ANNEX C Approvals
- ANNEX D List of EAS codes transmitted by key EAS sources
- ANNEX E List of broadcast stations and cable systems

Designated Officials For the Nome Operational EAS Plan

ANNEX A

Nome Police 24hr. Communications Center and Designated Officials City Manager, Chief Police

Supervisor, Nome Post for Alaska State Troopers.

National Weather Service Forecast Office in Fairbanks, Alaska.

ANNEX B

AUTHENTICATION PROCEDURES

Any Designated Officials identifying themselves with authenticating statement that the announcement is following the Nome Operational Plan guidelines. ANNEX C

This Nome Operational Area Local EAS plan was developed and approved by the Nome Operational Area Local Emergency Communications Committee in cooperation with the Nome Local Emergency Planning Committee.

The plan is coordinated with and distributed to all designated officials listed in Annex A and all broadcast stations and cable systems listed in Annex E.

4-25-16

Date

Ric Schmidt - KNOM 780 AM/96.1 FM

Broadcast EAS Local Area Chair

David Fawcett - GCI Cable

Date

Cable EAS Local Area Chair

Michael Mercer National Weather Service Fairbanks Service Forecast Office 3-22-14

Date

Mimi Farley, Nome Emergency Services Local Government Official

Date

ANNEX C

This Nome Operational Area Local EAS plan was developed and approved by the Nome Operational Area Local Emergency Communications Committee in cooperation with the Nome Local Emergency Planning Committee.

The plan is coordinated with and distributed to all designated officials listed in Annex A and all broadcast stations and cable systems listed in Annex E.

Ric Schmidt – KNOM 780 AM/96.1 FM

Date

Broadcast EAS Local Area Chair

Ter RMo

3/22/2016

Ted Montgomery – GCI Cable Cable EAS Local Area Chair

Date

Michael Mercer

Date

National Weather Service

Fairbanks Service Forecast Office

Mimi Farley, Nome Emergency Services

1

Local Government Official

Date

ANNEX C

This Nome Operational Area Local EAS plan was developed and approved by the Nome Operational Area Local Emergency Communications Committee in cooperation with the Nome Local Emergency Planning Committee.

The plan is coordinated with and distributed to all designated officials listed in Annex A and all broadcast stations and cable systems listed in Annex E.

Ric Schmidt – KNOM 780 AM/96.1 FM	Date	
Broadcast EAS Local Area Chair		
David Fawcett – GCI Cable	Date	
Cable EAS Local Area Chair		
Michael Mercer	Date	
National Weather Service		
Fairbanks Service Forecast Office		
Min Jailey	4-14-16	
Mimi Farley, Nome Emergency Services		
Local Government Official	Date	

ANNEX D

LIST OF EAS CODES TRANSMITTED BY EAS KEY SOURCES

Key EAS Source	ORG - Originator	EEE - Event
(County FIPS #)		
Local Code	CIV/WX	CEM – Civil Emergency Message
Local Code	CIV/WX	EVI – Evacuation Immediately
Local Code	CIV/WX	HMW – Hazardous Materials Warning
Local Code	CIV/WX	SPW – Shelter In Place
Weather Code	WX	BZW – Blizzard Warning Only if initial issuance is within 4 hours of event.
Weather Code	wx	FLW – Flood Warning Only if initial issuance is within 4 hours of event.
Weather Code	wx	HWW – High Wind Warning Only if initial issuance is within 4 hours of event.
Weather Code	WX	WSW – Winter Storm Warning Only if initial issuance is within 4 hours of event.
Weather Code	CIV	RMT – Required Monthly Test
Weather Code	EAN	EAN – Emergency Action Notification

** 🚑 **

ANNEX E

List of Participating Broadcast Stations and Cable Systems

GCI Cable - Nome, Alaska

KNOM Radio Mission, Inc.

KNOM 780AM

KNOM 96.1 FM

Arctic Broadcasting, Inc.

KICY 850 AM

KICY 100.3 FM

--

**

